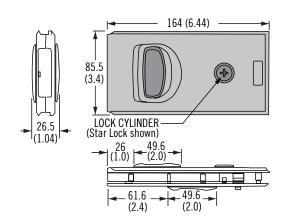
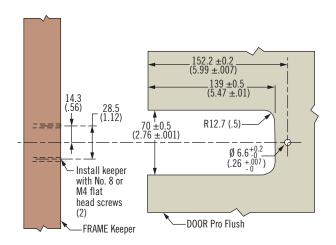
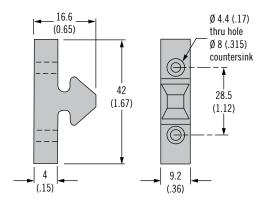
MF ProFlush Entry Door Lock





Panel Preparation





Pro Flush Latch*	Part Number
Star Lock	MF-05-530-24
Disc Tumbler Lock	MF-05-550-24

Accessories	Part Number
Spacer	MF-92-500-24
Mounting Tool	MF-90-400-10

* Two grip friendly overmolded keys and a keeper supplied.

For spare keys please contact Southco

Marine grade materials to prevent corrosion

- Sealed to help prevent water intrusion
- Available with two types of lock plugs
 - Star lock system, provides high security with a pin tumbler lock plug
 - 3 wafer flat key (MIM) lock, provides security with a stainless steel plug and has a reversible key

Material and Finish

Escutcheon: Stainless steel, highly polished

Handles: Polycarbonate/polyester,

black

Privacy knob: Nylon, black





MG Secure Entry Door Lock

- Offered in all corrosionresistant materials, including Polyamide, Stainless Steel, and Brass
- Outside keylocking with interior sliding privacy lock
- Supplied with striker and two keys

Material and Finish:

Finish: White or black polyamide case

Accessories:

Locking: Optional black day key available.

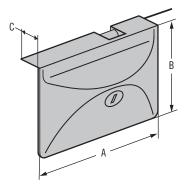
Spacer: Optional spacer available to accept a 10mm (3/8") door thickness.

Striker: Numerous strikers available in clear or black anodized aluminum or stainless steel.

For spare keys please contact Southco

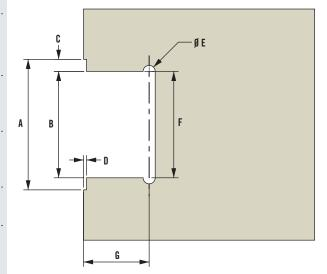
Notes

For additional striker options and accessories please see page 621



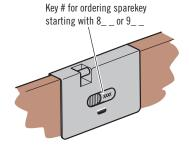
	Imperial		Metric
	Nominal	Decimal	Metric
Α	3 27/64	3.43	87
В	2 11/64	2.17	55
C	15/32	.47	12

Panel Preparations



	Imperial		Metric
	Nominal	Decimal	Metric
Α	3 13/32	3.41	86.5
В	2 25/32	2.78	70.5
C	15/16	.32	8
D	5/64	.08	2
E	5/16	.31	8
F	2 27/32	2.84	72
G	1 23/32	1.71	43.5

How to determine your key combination



Secure Part Numbers			
	Black	White	
With P-striker and two keys	MG-01-110-50	MG-01-110-70	

